Bruneau-Grand View JOINT SCHOOL DISTRICT #365



October 10, 2023 (7:00 PM @ Rimrock, Room 102)







Principal Report

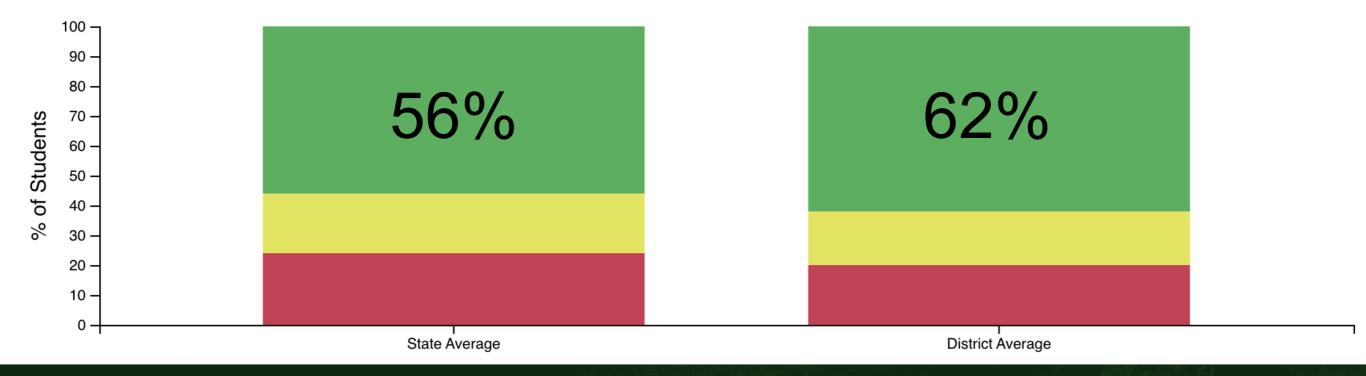
Rimrock JR/SR High

Mr. Alex Meyers





K-5 Reading

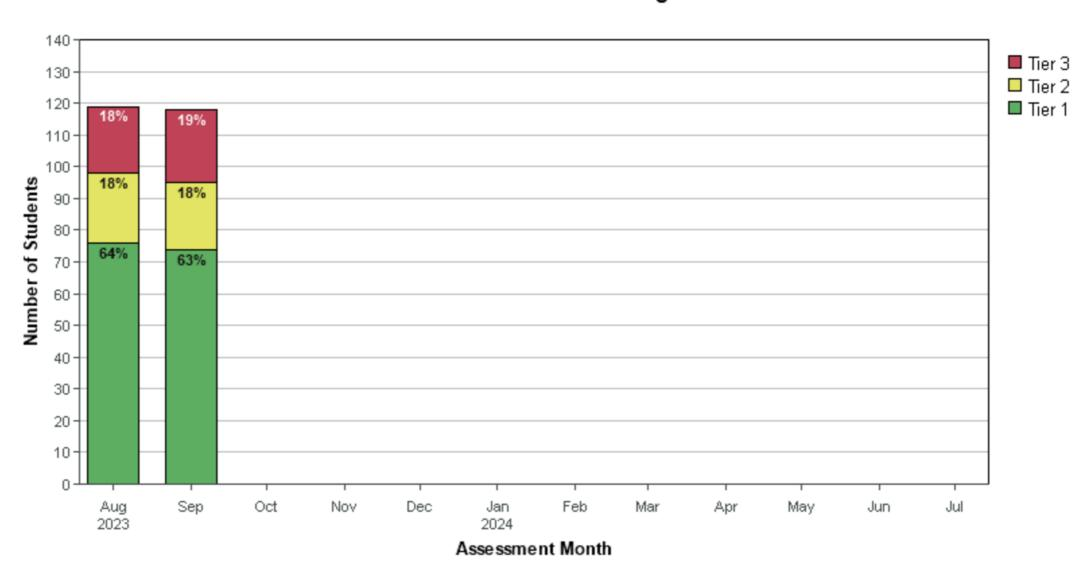






K-5 Reading

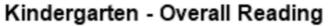


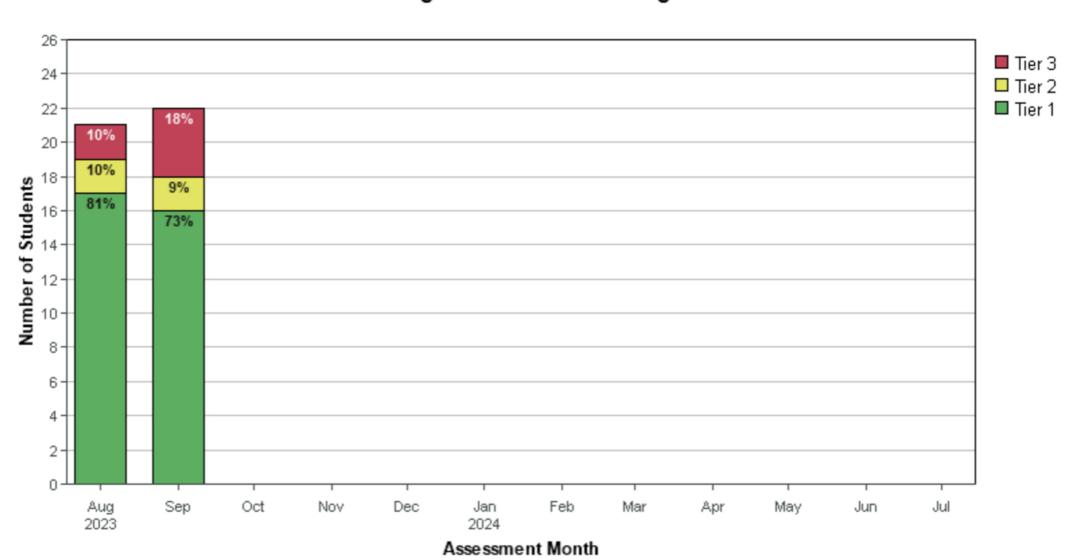






Kindergarten

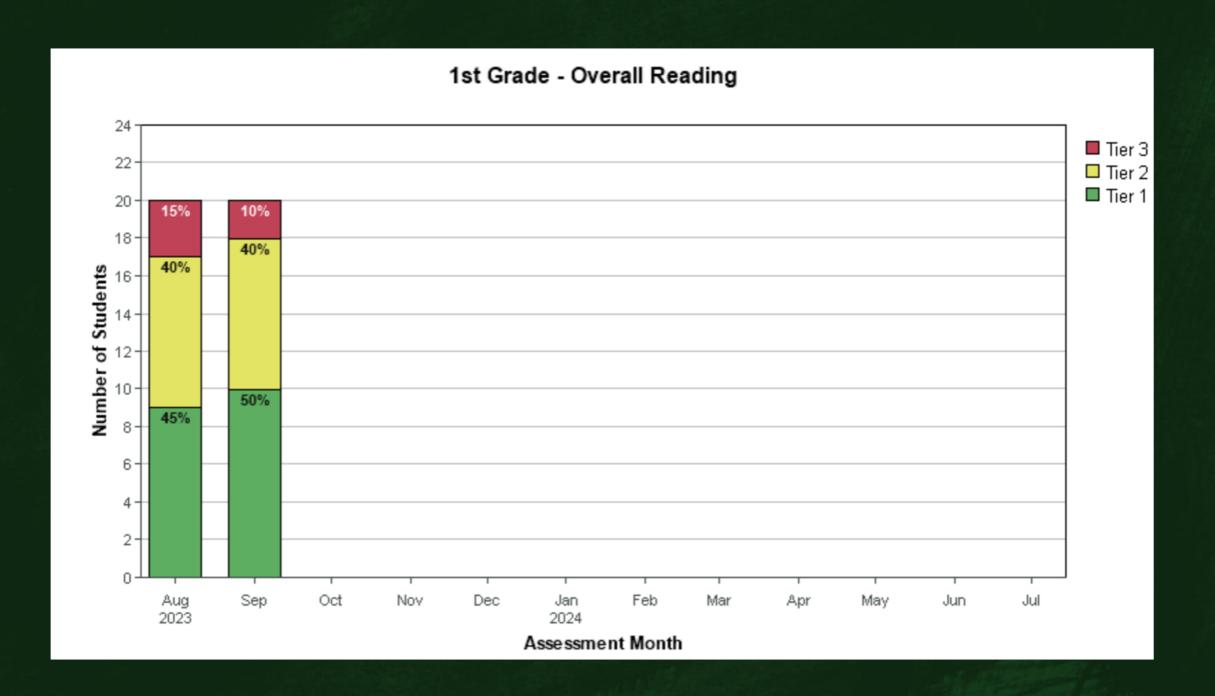








1st Grade

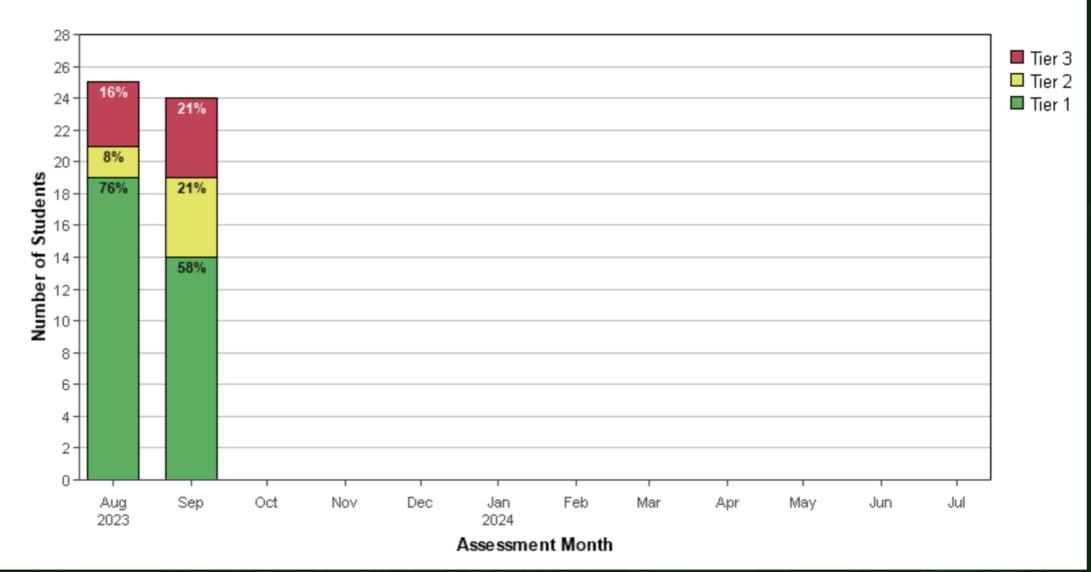






2nd Grade







4

2-

Aug

2023

Oct

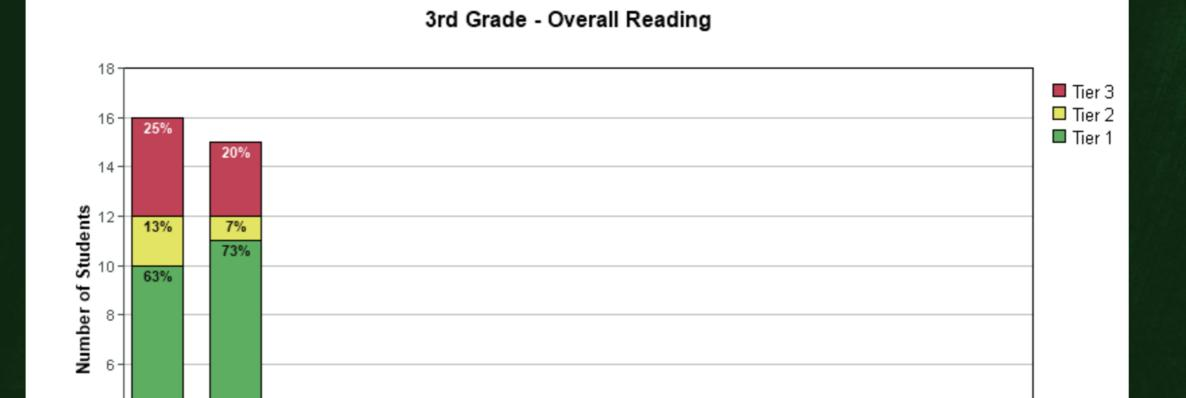
Nov

Dec

Sep



3rd Grade



Assessment Month

Jan

2024

Feb

Mar

Jun

May

Apr

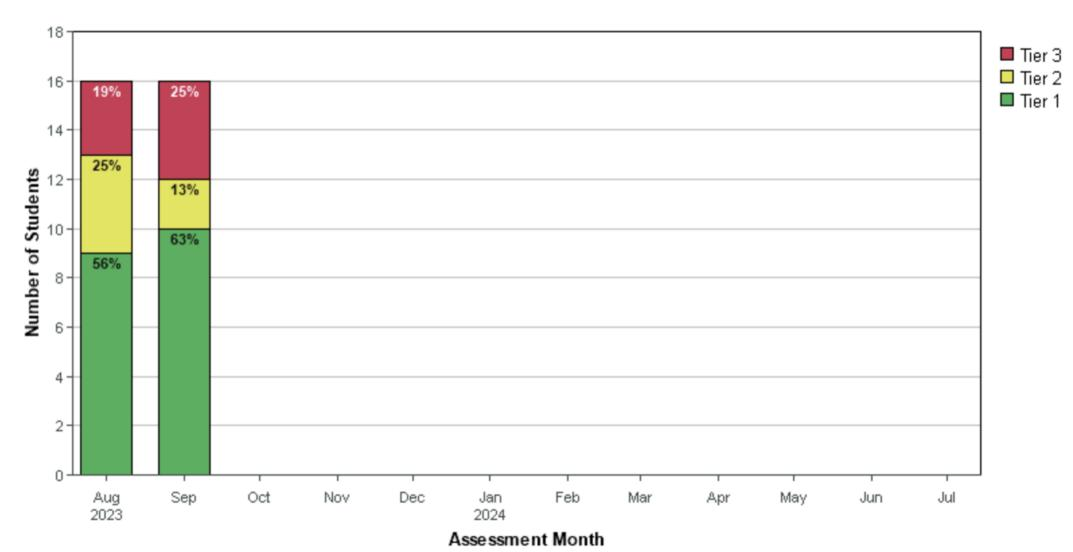
Jul





4th Grade



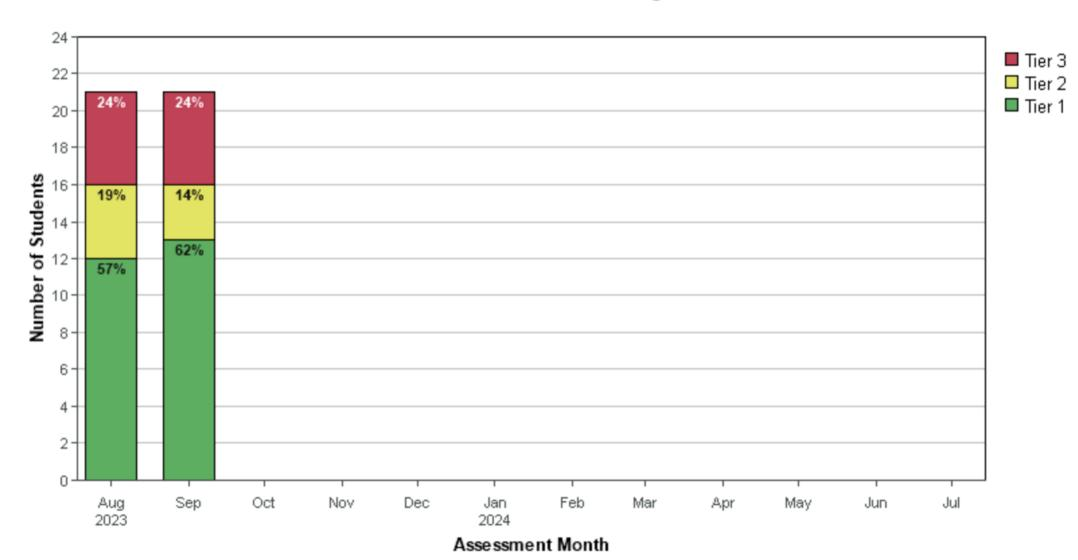






5th Grade







Bruneau-Grand View JOINT SCHOOL DISTRICT #365

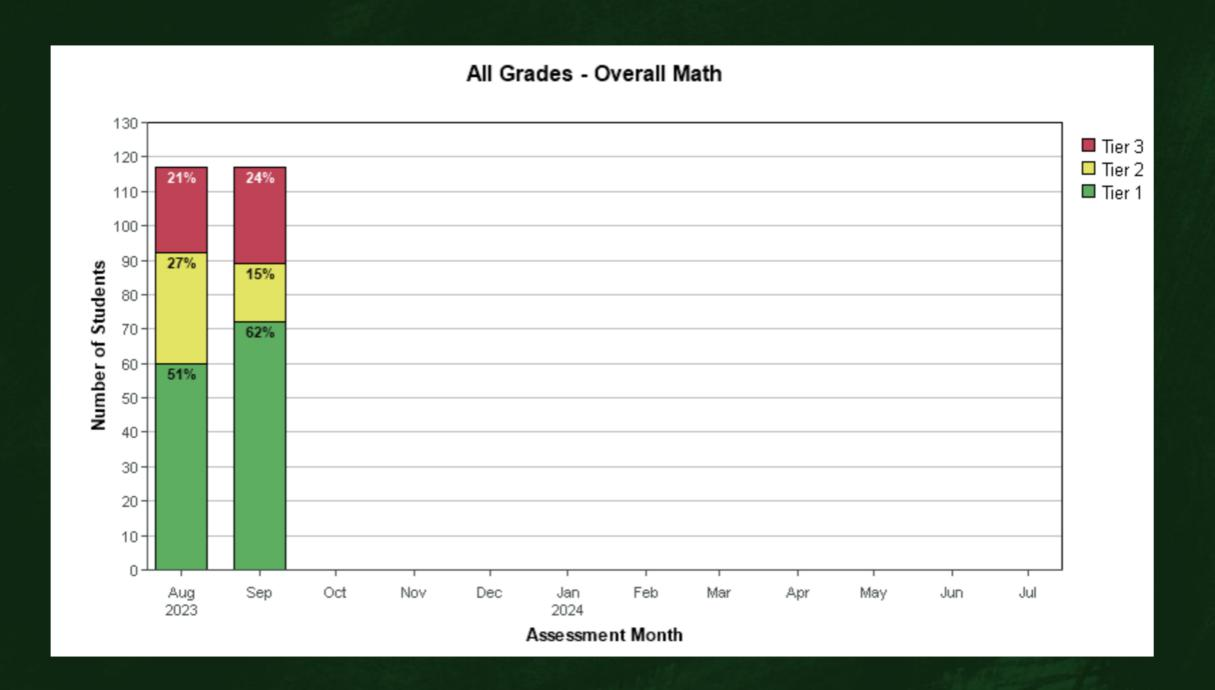
K-5 Math







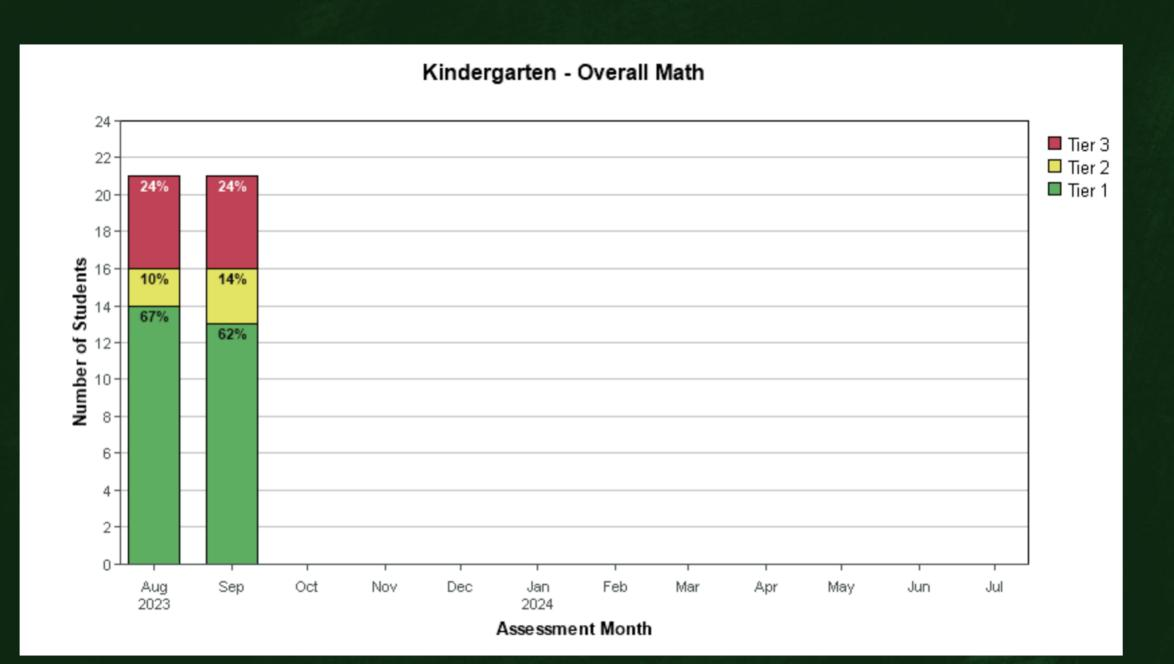
K-5 Math







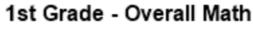
Kindergarten

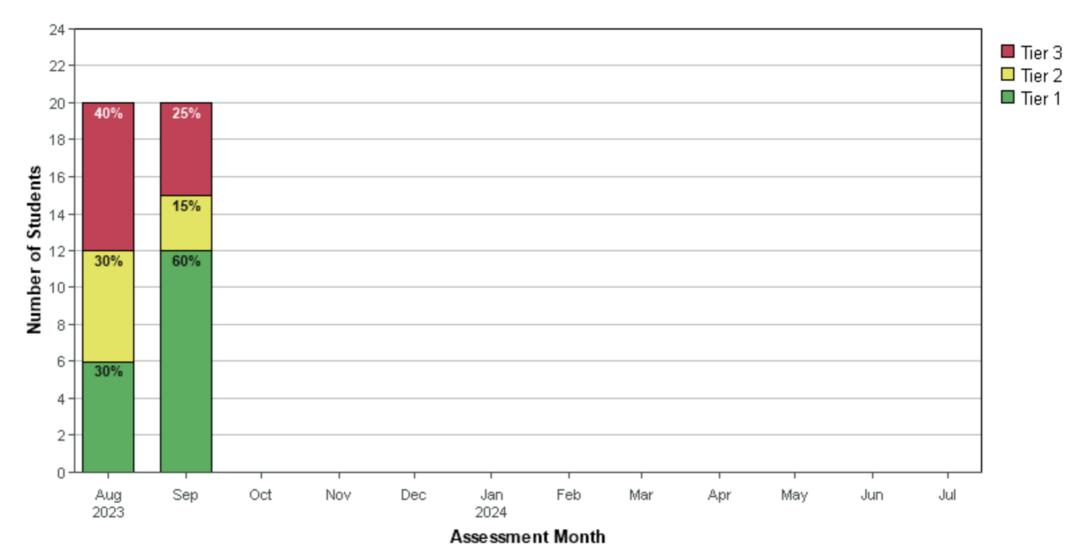






1st Grade



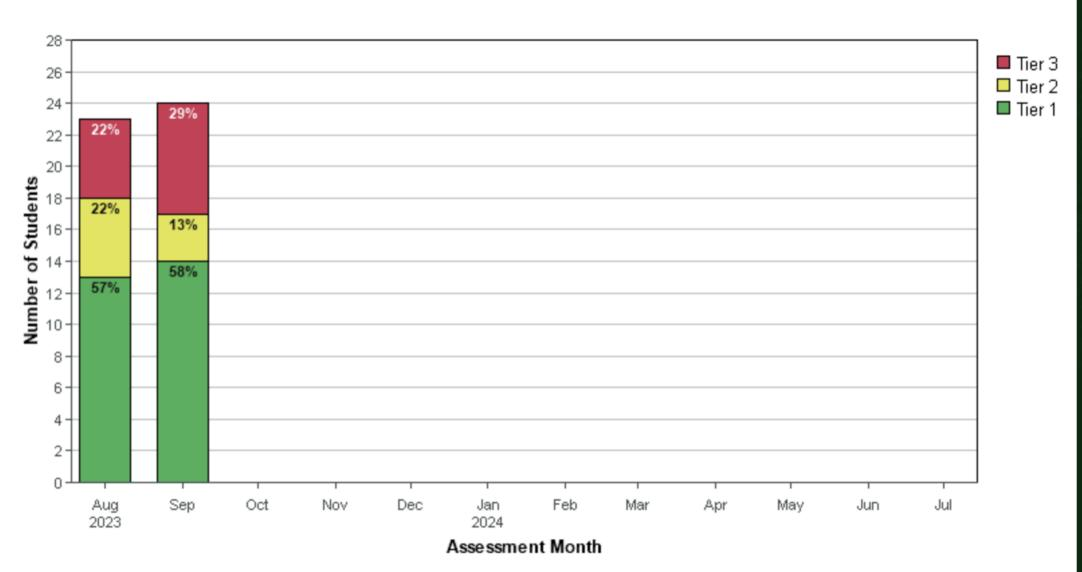






2nd Grade

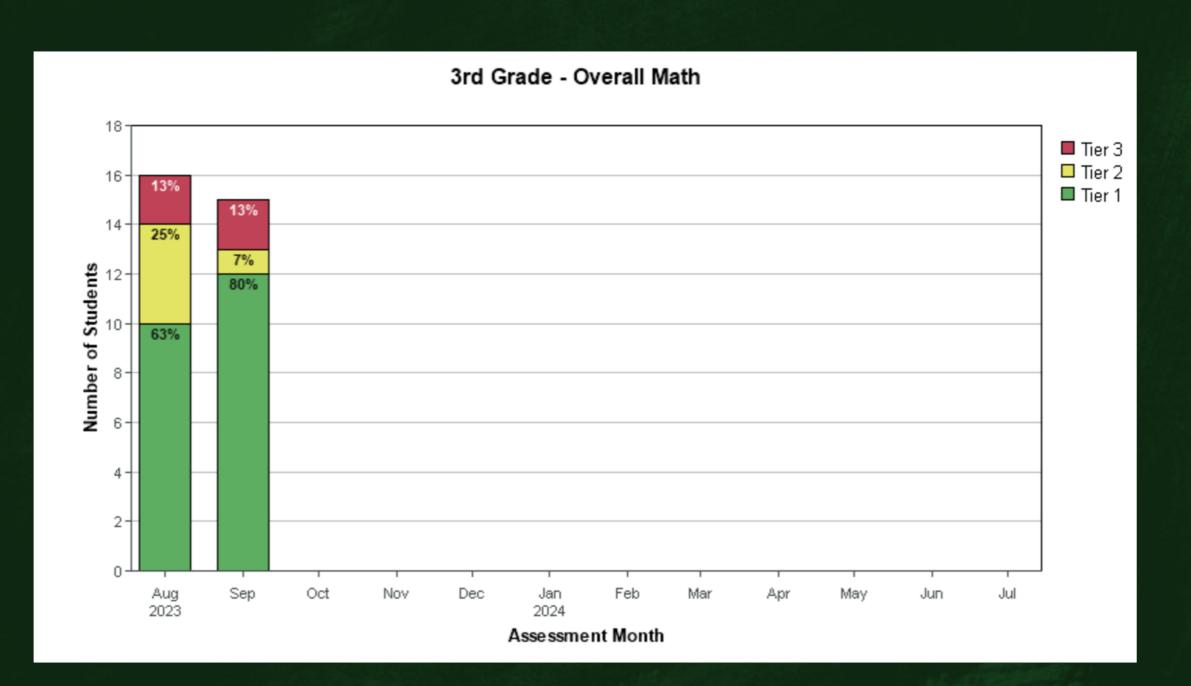
2nd Grade - Overall Math







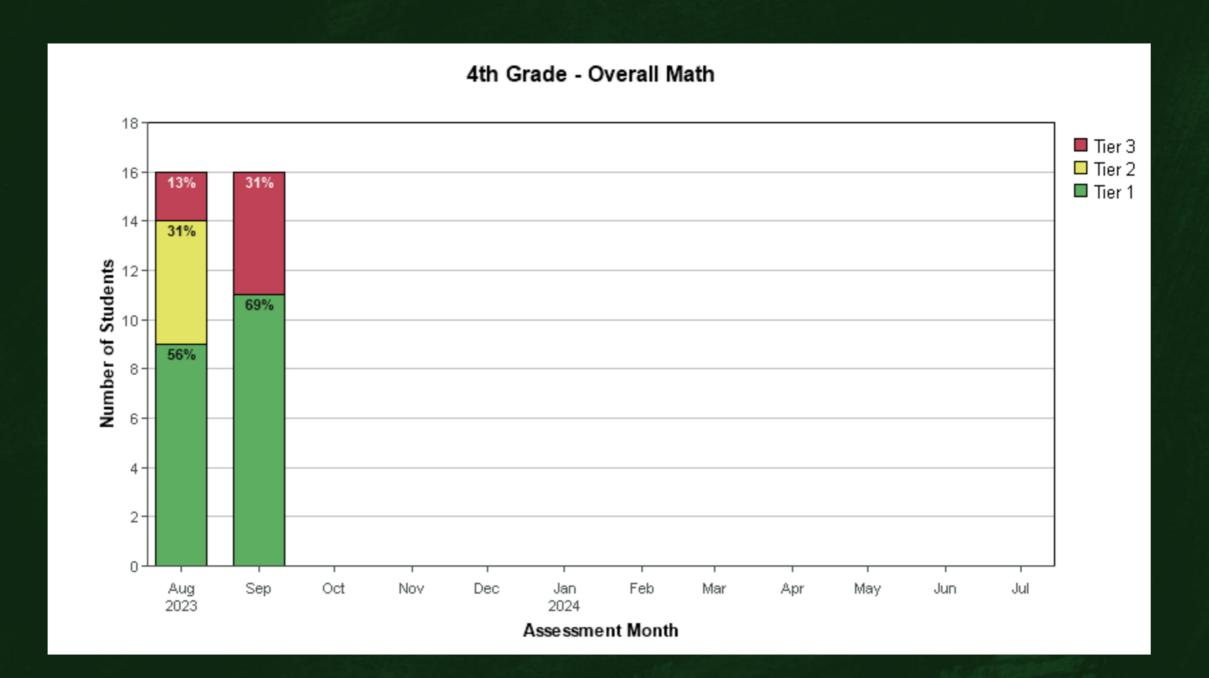
3rd Grade







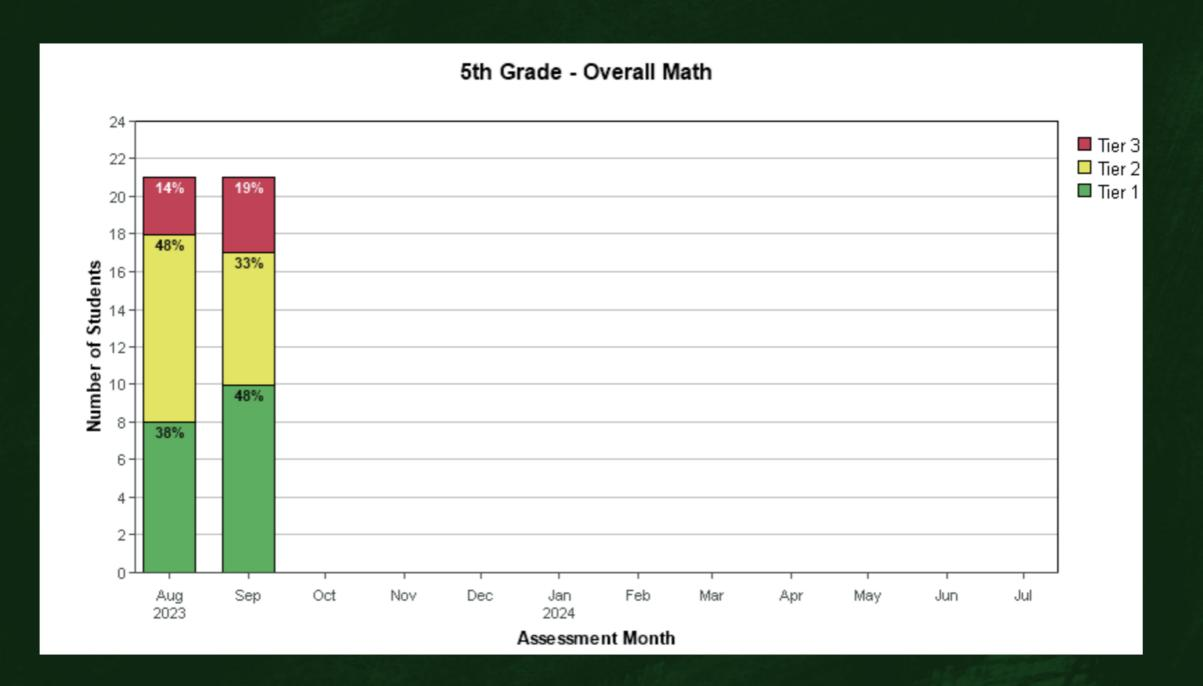
4th Grade







5th Grade







Upcoming Events

October 11 - School Talks

October 12 - End of Q1

October 16 - Parent Teacher Conferences RR

October 17 & 18 - PTC Elementary Schools

October 23 & 26 - Red Ribbon Week

October 27 - PD

Employee Recognition

Jessica Medrano

November 9 - Veterans Day assemblies at elementary schools

November 14 - Board Meeting at BES, 1 p.m.

November 17-26 - Thanksgiving Break





Principal Report

Rimrock JR/SR High

Mr. Jon Waterlander

Rimrock Academics: MAP (Reading)

Reading Targets

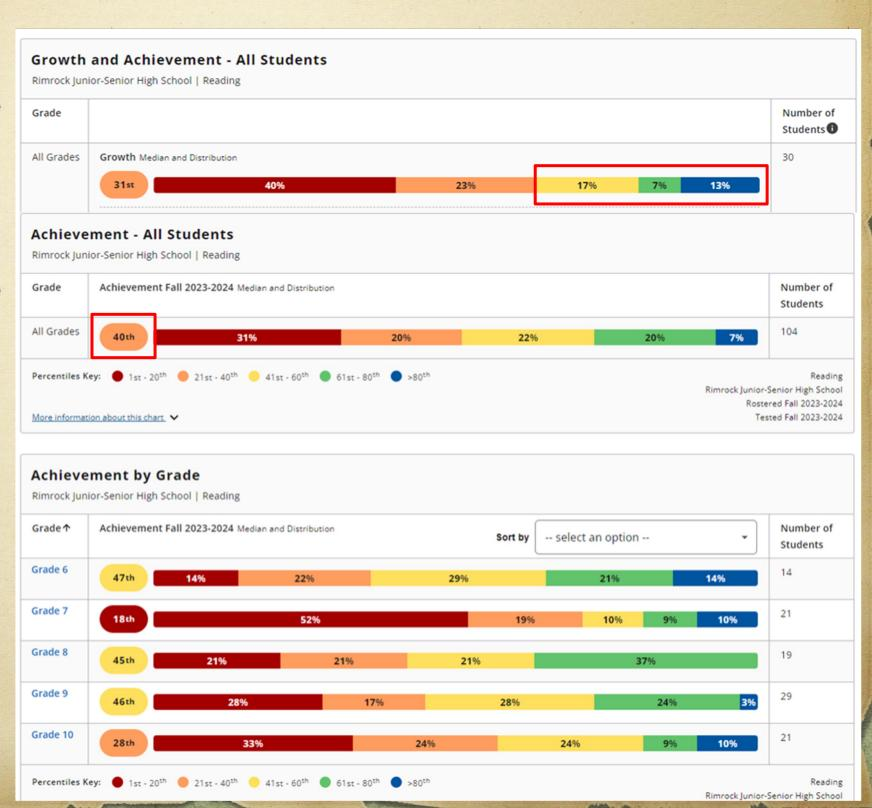
- Growth: 60% in 60th Percentile
- Achievement: Median is 50th
 Percentile

Reading Actual:

- Growth: 37% in 60th Percentile $(\Delta = -23\%)$
- Median is 40th Percentile

Reading Observations

- Grade 6 is entering Rimrock with relatively strong reading skills
- Grades 7 & 10 have lowest achievement scores
- Grades 8 & 9 are distributed consistently with national averages



Rimrock Academics: MAP (Language)

Language Targets:

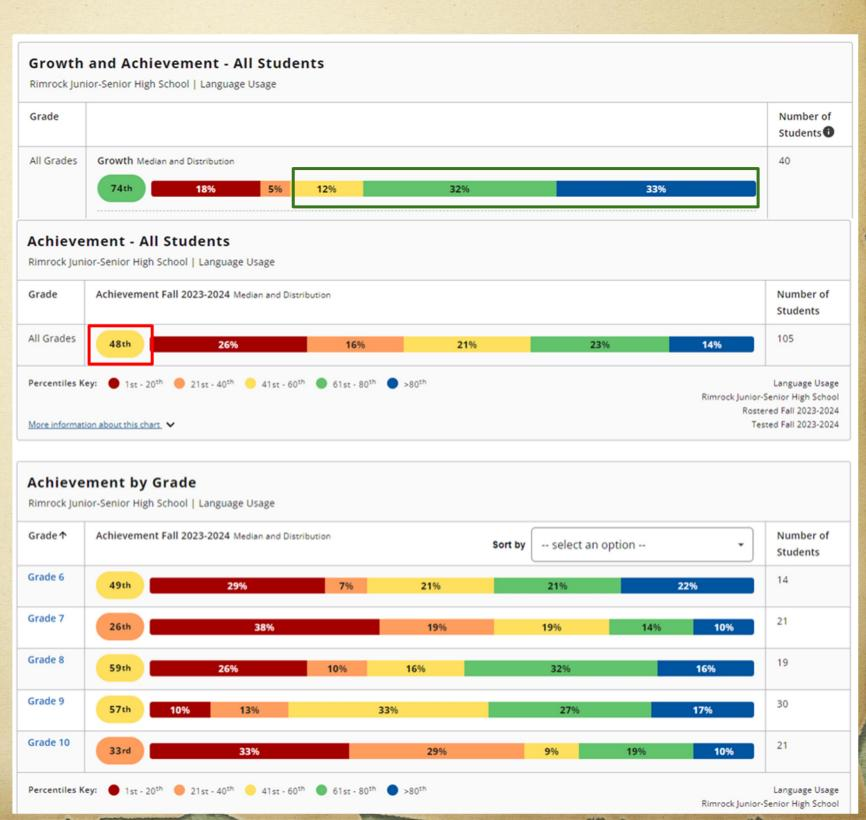
- Growth: 60% in 60th Percentile
- Achievement: Median is 50th
 Percentile

Language Actual:

- Growth: 67% in 60th Percentile
 (Δ = +7%)
- Median is 48th Percentile

Language Observations

- Grade 6 is entering Rimrock with a range of language skills
- Grades 7 & 10 again have lowest achievement scores
- Grades 8 & 9 are distributed above national averages



Rimrock Academics: MAP (Math)

Math Targets:

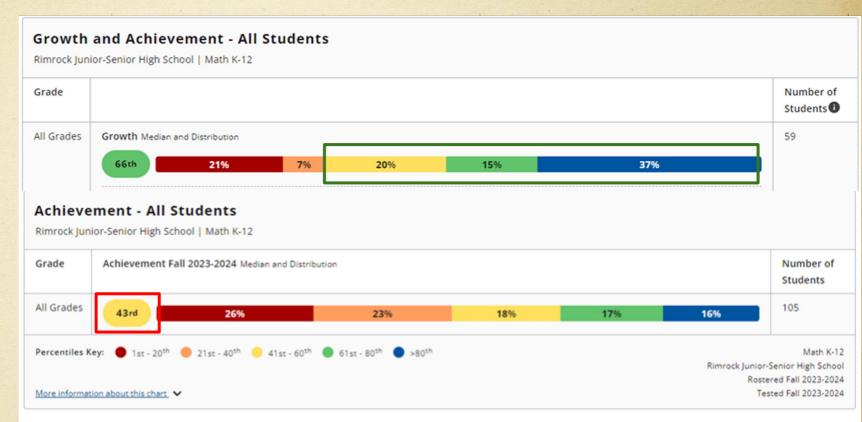
- Growth: 70% in 60th Percentile
- Achievement: Median = 50th
 Percentile

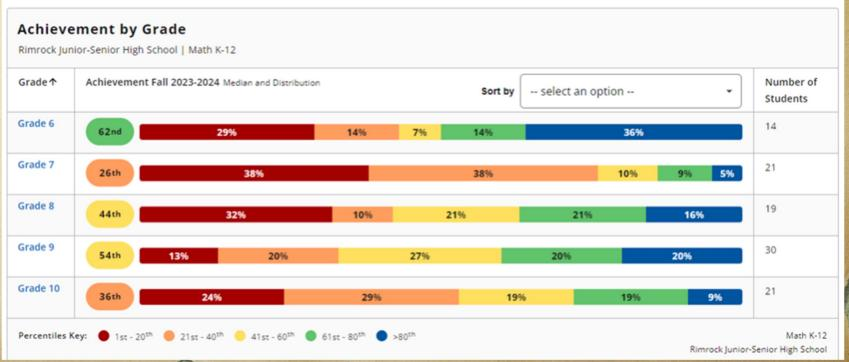
Math Growth Actual:

- Growth: 72% in 60th Percentile
 (Δ = +2%)
- Median is 43rd Percentile

Math Observations

- Grade 6 is entering Rimrock with a range of math skills
- Grades 7 & 10 again have lowest achievement scores
- Grades 8 is distributed consistently with national averages
- Grade 9 is distributed <u>above</u> national average

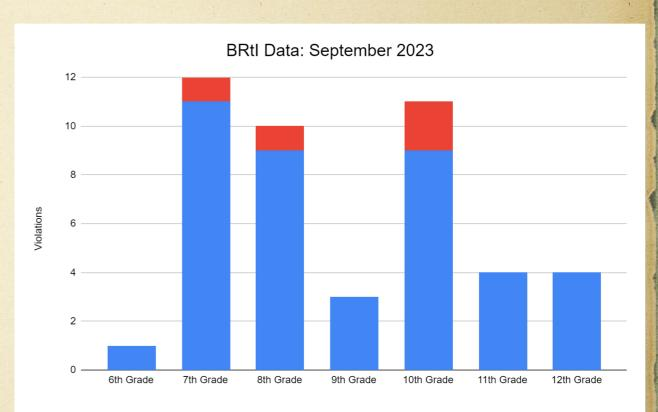




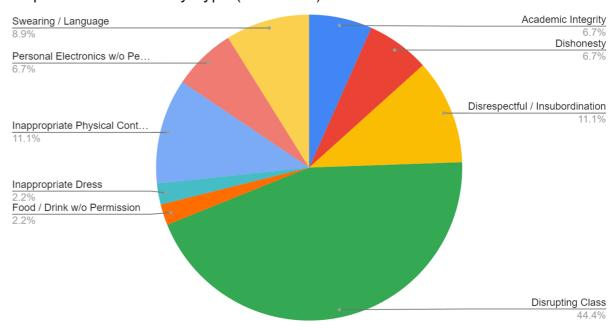
Rimrock Behavior

BRtl Data

- 45 Violations in September '23
 41 V1s (Blue) / 4 V2s (Red) / 0 V3s
- Year To Date (TD):
 - 81 Violations (74 V1 / 6 V2 / 1 V3)
 - Top Violations:
 - Disrupting Class (44%)
 - Disrespectful / Insubordination (11%)
 - Inappropriate Physical Contact (11%)
 - Swearing / Language (9%)
 - Notable:
 - 11 Academic Integrity Incidents YTD
 - Low rates of violations for Dress Code, Personal Electronics, and Food or Drink without permission







Rimrock Culture

- Attendance Rate YTD = 94.4% (Target > 95%)
- Missing Assignments Completed (Sep 23): 205/226, 90.1% (Target >80%)
- Homecoming Week Recap
 - Spirit Events throughout week (Hallways Decorations, Dress-Up Days, Macho VB, Pep Rally, Powderpuff FB, Tailgating, Float Decorations)
 - Dance was on Saturday, 30 Sep
- Athletics Update
 - Football: 2-5 (1-1 Conf), vs. ID City on 20 Oct; JH has home games on 12/15/19 Oct
 - Volleyball: 9-4 (7-3 Conf), HS District vs. Wilder tomorrow; JH Season Complete (4th in Conf)
 - Cross-Country: Rusty Fender was on 4 Oct (>130 runners); Winston Tilzey tomorrow; District
 @Eagle Island on 18 Oct
- Sources of Strength
 - Adult Advisor Training on 29 Sep
 - Peer Leader (Student) Training today (10 Oct) 42 student leaders trained!
- Employee Recognition: Zack Dygert (Wood Shop / Ag)
 - Took Plants and Soils class (4 students) to District FFA land & homesite eval competition
 - Earned 2nd place out of 6 schools; qualified for State competition on 12 Oct in Burley





Superintendent Report

Rimrock JR/SR High

Mr. Jeff Blaser

Supt. Supplemental Report Summary

- Election Results
- ISBA Annual Convention & Proposed Resolutions
- BGV Policy Review and Request
- Grounds and Maintenance Report
- Monthly Finance Report
- Bruneau Elementary Hard to Fill
- IT Dept. Report
- Juul Tobacco Settlement Release of Claims

School Board Election Results

I.C. 33-502B and Policy 1110 - Elections

If, after expiration of the date for filing written nominations, it appears that only one qualified candidate has been nominated for a position or if only one candidate has filed a write-in declaration of intent, no election shall be held for that position. The Board or the clerk, with the written permission of the Board, shall declare such candidate elected as a Trustee.

The clerk shall immediately prepare and deliver to the person a certificate of election signed by him or her bearing the seal of the District. All other scheduled trustee elections will move forward under the regular procedures.

Congratulations Allen and Scott

Proposed ISBA Resolutions for 2024

No.*	Resolution	Submitted by Resolutions will list all districts or schools that have sponsored the resolution.	
1	School Age and Accountability Requirements**	Caldwell	
2	K-12 Funding Formula Principles**	Boise, Cambridge	
3	Open Enrollment and Building Capacity Limits	Boise	
4	Paraprofessional Requirements and Local Testing	Boise	
5	Placement of School Nurses and Speech Language Pathologists on Career Ladder	Moscow	
6	Streamlining ISBA Consistent Priorities	ISBA Executive Board	
7	Bond and Levy Disclosure Amendments	ISBA Executive Board, Bonneville	

Policy 8320 (Review and Update)

History:

Updated 5/9/23 from 706.1 to 8320

Update 10/10/23:

Title - More General to allow for a broader coverage of safety

Goal – Focus on accountability

Addition - Lock Down Drills, Hall Check Drills

Addition - Location of AED and Utility shut off

Addition - Reverse Evacuation, Lock Down Plan, Hall Check Plan

ISBA Policy Rewrite

Fresh Start policy Manual

- i. ISBA customizes each model policy with district information.
- ii. Revisions based on requested changes
- iii. Proofreading of policies
- iv. Master copy of each section of revised manual provided in MS Word format.

Concerns with current policy situation

- i. The Board is not able to fulfill their purpose as stated.
- ii. The district is in a position of potential liability in the event of a situation that requires specific, accountable policies and procedures.
- iii. Current policy format is confusing to our stakeholders Example Website:
 - 1. 4021.1 Emergencies
 - 2. 403.2 Security
 - 3. 8320 Fire Drills and Evacuations (Lockdowns?)
 - 4. 706.1 Student Safety Drills
 - 5. 706.1.1 Student Safety Policy
 - c. Request approval of purchase (\$4.000)

[Supports my Superintendent Goal #5]

Grounds and Maintenance Report (J. McClure)

1. Request for sealed bids for the Duplex Remodel were sent, only one received within the specified time frame.

*C2 construction

- 2. Auditorium Structural Damage Cracks in the ceiling, interior and exterior walls will be examined by Tamarack Grove Engineering on Oct. 11
- 3. Rimrock Portable Roof and Deck two bids:
 - * C2 \$12,000
 - * Rangeland Const. \$18,000
- 4. District Housing Kitchen Remodel
 - * C2 \$23,000
- 5. GVE Duplex Bid
 - * C2 Open Sealed Bids during Action Items II

REVENUES

- Revenues should be at approximately 25% at the end of October
- Earnings on Investments continues to show aggressive gains
- Other Local Budgeted 3000. We received above this amount
- State Based Apportionment The State frontloaded a portion of our Discretionary funds. Placed in Salary Based Apportionment
- Lottery/Additional State Maintenance Funds received from the State Lottery Commission. It is paid in installments.

EXPENDITURES

Total Board of Education Program – Annual payment for District's insurance coverage.

FUND BALANCE

- FB- The District took in \$69K more than it spent this month
- Rent Spent More than took in (Repairs)
- Food Service Spent more than took in
- Payment from Co. tax revenue received late

Financial Report - September

					25%
ACCT NAME	BUDGETED	MTD ACTIVITY	YTD ACTIVITY	BALANCE	YTD%
PRIOR YEAR FUND BALANCE	-\$417,102.00	\$0.00	\$0.00	-\$417,102.00	0%
ELMORE/OWYHEE/TAXES SUPPLEMENTAL	\$0.00	-\$219.63	-\$219.63	\$219.63	0%
DEL TAXES INT & PENALTY	-\$300.00	-\$80.35	-\$80.35	-\$219.65	27%
EARNINGS ON INVESTMENTS	-\$75,000.00	-\$44.22	-\$26,127.60	-\$48,872.40	, 35%
RENTAL OF FACILITIES	-\$300.00	\$0.00	\$ \$0.00	-\$300.00	0%
DONATIONS AND GRANTS	-\$350.00	\$0.00	\$0.00	-\$350.00	0%
OTHER LOCAL	-\$3,000.00	-\$31,579.44	-\$39,697.08	\$36,697.08	999%
STATE BASE APPORTIONMENT	-\$2,335,373.00	\$0.00	-\$2,335,373.00	\$0.00	100%
TRANSPORTATION SUPPORT	-\$213,010.00	\$0.00	\$0.00	-\$213,010.00	0%
BORDER TUITION	-\$1,309,947.00	\$0.00	\$0.00	-\$1,309,947.00	0%
BENEFITS APPORTIONMENT	-\$315,199.00	\$0.00	-\$719.00	-\$314,480.00	0%
OTHER STATE SCHOOL SUPPORT RES.	-\$196,764.00	-\$14,835.00	-\$14,835.00	-\$181,929.00	8%
LOTTERY/ADDITIONAL STATE MAINT.	-\$58,416.00	\$0.00	-\$26,365.00	-\$32,051.00	45%
AGRIC PROP TAX/AG REPLACEMENT	-\$33,722.00	\$0.00	-\$5,968.00	-\$27,754.00	18%
IMPACT AID	-\$230,000.00	-\$35,076.00	-\$35,076.00	-\$194,924.00	15%
** TOTAL REVENUE	-\$5,188,483.00	-\$81,834.64	-\$2,484,460.66	-\$2,704,022.34	48%
	*****************			***************************************	
	BUDGETED	MTD ACTIVITY	YTD ACTIVITY	BALANCE	YTD%
**TOTAL ELEMENTARY PROGRAM	\$1,539,329.00	-\$40,970.10	\$92,959.76	\$1,446,369.24	6%
**TOTAL SECONDARY PROGRAM	\$1,533,847.00	-\$41,538.69	\$119,603.25	\$1,414,243.75	8%
**TOTAL EXCEPTIONAL CHILD PROGRAM	\$175,412.00	-\$6,947.91	\$5,516.61	\$169,895.39	3%
**TOTAL GT PROGRAM	\$5,253.00	\$0.00	\$0.00	\$5,253.00	0%
**TOTAL EXTRA CURRICULAR	\$109,724.00	\$5,637.35	\$7,970.96	\$101,753.04	7%
**TOTAL SCHOOL ACTIVITY PROGRAM	\$599.00	\$0.00	\$0.00	\$599.00	0%
***TOTAL INSTRUCTION	\$3,364,164.00	-\$83,819.35	\$226,050.58	\$3,138,113.42	7%
**TOTAL GUIDANCE-HEALTH PROGRAM	\$84,848.00	-\$3,468.38	\$6,650.03	\$78,197.97	8%
**TOTAL SPECIAL SERVICES PROGRAM	\$30,152.00	\$2,888.04	\$2,888.04	\$27,263.96	10%
**TOTAL INSTRUCTION IMPROVEMENT	\$24,527.00	\$4,000.00	\$4,923.30	\$19,603.70	20%
**TOTAL EDUCATIONAL MEDIA PROGRAM	\$0.00	\$0.00	\$0.00	\$0.00	0%
TOTAL TECHNOLOGY PROGRAM	\$25,500.00	\$0.00_	\$0.00	\$25,500.00	0%
**TOTAL BOARD OF EDUCATION PROGRAM	\$85,185.00	\$7,702.95	\$53,455.70	\$31,729.30	63%
**TOTAL DISTRICT ADMINISTRATION	\$136,368.00	\$10,605:39	\$32,176.30	\$404,15E70	24%
**TOTAL SCHOOL ADMINISTRATION	\$250,305.00	-\$4,578.41	\$32,921.09	\$217,383.91	13%
**TOTAL BUSINESS OPERATIONS	\$73,430.00	4 \$5,046.27	\$15,663.49	\$57,766.51	21%
**TOTAL BUILDINGS-CARE PROGRAM	\$277,775.00	\$23,597.39	\$51,105.09	\$226,669.91	18%
**TOTAL MAINTENANCE-BLDGS & EQUIP.	\$269,470.00	\$23,212.94	\$44,369.91	\$225,100.09	16%
**TOTAL MAINTENANCE-GROUNDS	\$58,473.00	\$3,309.92	\$9,514.21	\$48,958.79	16%
**TOTAL PUPIL TO SCHOOL TRANSPORT	\$319,483.00	\$23,522.77	\$38,249.68	\$281,233.32	12%
**TOTAL PUPIL ACTIVITY TRANSPORT	\$8,612.00	\$292.68	\$292.68	\$8,319.32	3%
**TOTAL DISTRICT VEHICLE PROGRAM	\$12,761.00	\$0.00	\$220.97	\$12,540.03	290
***TOTAL SUPPORT SERVICES	\$1,656,889.00	\$96,131.56	\$292,430.49	\$1,364,458.51	18%
***TOTAL NON-INSTRUCTION	\$14,230.00	\$476.76	\$1,365.38	\$12,864.62	10%
FUND TRANSFERS	\$200,000.00	\$0.00	\$200,000.00	\$0.00	100%
DEPRECIATION (BUS) TRANSFER	\$22,988.00	\$0.00	\$22,988.00	\$0.00 ·	100%
***TOTAL EXPENDITURES	\$5,258,271.00	\$12,788.97	\$742,834.45	\$4,515,436.55	14%

-\$4,525,094.24 -\$26,600.09 -\$107,261.30	-\$69,045.67 \$0.00 \$4,726.00	-\$4,594,139.91 -\$26,600.09 -\$102,535.30
-\$107,261.30	\$4,726.00	-\$102,535.30
60 246 70	CIO CODEC	C27 045 26
\$8,316.70	\$19,628.56	\$27,945.26
-\$581,043.89	-\$581.25	-\$\$81,625.14
-\$705,776.14	\$0.00 /	-\$705,776.14
-\$51,626.00	\$0.00	-\$51,626.00
-\$22,196.66	\$0.00 /	-\$22,196.66
	-\$581,043.89 -\$705,776.14 -\$51,626.00 -\$22,196.66	-\$581,043.89 -\$581.25 -\$705,776.14 \$0.00 / -\$51,626.00 \$0.00 /

1,933,617.83 + 1,25°5.56 -2,734.14 -189,017.63 +

Bruneau Elementary - Hard to Fill

Regarding K/1 posting –

- We have had it posted since last spring. We refresh our postings each week
- We have had three interested applicants; however, for various reasons, either the candidate pulled out or the <u>interview committee decided</u> not to move forward, it remains open.
- Currently, we have 35 K-5 students at Bruneau, two 3-grade combo teachers.
- One teaching K,1,2 and the other teaching 3,4,5. We have hired paraprofessionals that are assisting in each room.
- We are continuing to recruit and accept applications for the position until December. Then, in the spring, we will re-open for next year in hopes of finding a K/1 teacher.
- We will be awarding both of our 3-grade combo teachers a "Hard-to-Fill" stipend in May.

Technology Dept. Report

Department Director: Randy Bow

- ☐ Contracted with BGV in June (Part Time)
- ☐ On Campus 2 days per week (weekend and weekday)
- Works full time for ISDB as Technology Director
 - 29 years
 - Manages 3 full time staff at Gooding and 6 other regions
 - 3000 students statewide
- □ BSU Alum BS in Early Childhood Education, Masters in from School of Engineering Instructional Performance Technology.
- □ Adjunct with CSI Internet Technology
- ☐ Wife, Kelly teaches our Jr. High Math
- ☐ They have 3 adult children
 - Capt. AF Explosive Ordnance Officer
 - Doctorate at Stanford -
 - Speech Language Pathologist Portland State

Juul Tobacco Settlement

The Bruneau-Grand View School District entered the Juul Vape/Tobacco Settlement Lawsuit in 2021.

This was a \$438.5 million dollar settlement between e-cigarette maker Juul Labs Inc. and more than 30 states will require changes to the company's marketing practices that allegedly target youths. Separate litigations were brought by hundreds of school districts across the country that contend they have been harmed by the rapid rise of student vaping.

The largest award receiving district was New York City Public Schools with 1,584 PK-12 schools. They received \$7,210,714.00. The smallest amount awarded was to 189 school districts for the amount of \$2,524.00 each.

BGV was awarded a settlement of \$2,945.00.

1,526 school districts were awarded settlements.

Action Required – Approve release of all claims toward Juul. Vote needs to be recorded in minutes in order for funds to be released and sent.



Bruneau-Grand View JOINT SCHOOL DISTRICT #365